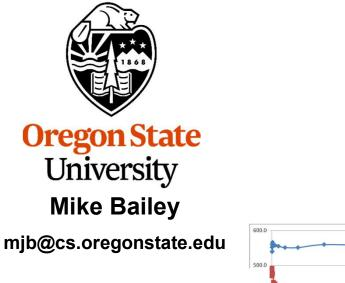
Prefetching

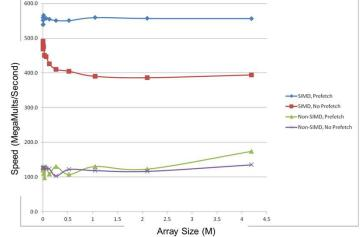




This work is licensed under a <u>Creative Commons</u> <u>Attribution-NonCommercial-NoDerivatives 4.0</u> <u>International License</u>



Oregon State University Computer Graphics



1

Prefetching

Prefetching is used to place a cache line in memory before it is to be used, thus hiding the latency of fetching from off-chip memory.

There are two key issues here:

- 1. Issuing the prefetch at the right time
- 2. Issuing the prefetch at the right distance

The right time:

If the prefetch is issued too late, then the memory values won't be back when the program wants to use them, and the processor has to wait anyway.

If the prefetch is issued too early, then there is a chance that the prefetched values could be evicted from cache by another need before they can be used.

The right distance:

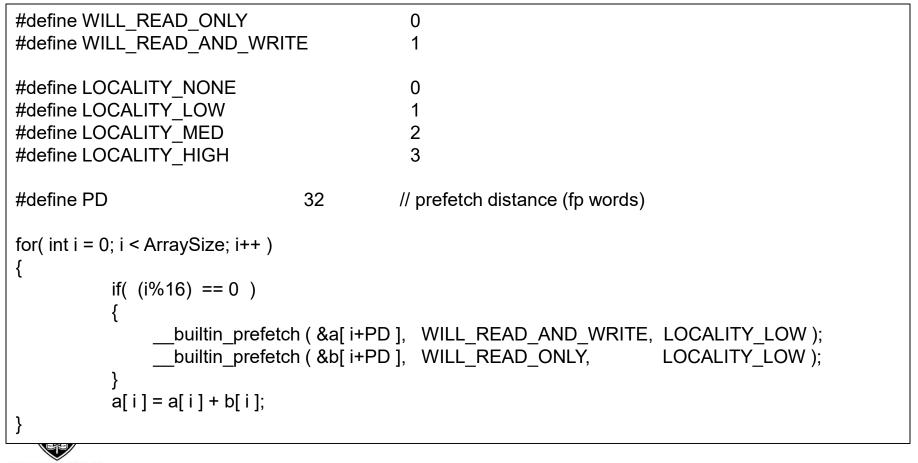
The "prefetch distance" is how far ahead the prefetch memory is than the memory we are using right now.

Too far, and the values sit in cache for too long, and possibly get evicted.

Uni Too near, and the program is ready for the values before they have arrived.

Prefetching in g++

void __builtin_prefetch(void *, int rw, int locality);

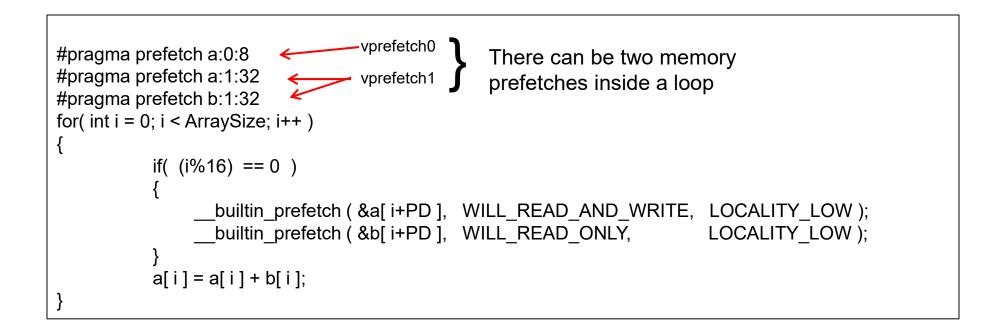


Oregon State University Computer Graphics

Prefetching in icc and icpc

Overall, icc and icpc seem to do a good job of prefetching without you doing anything extra, but if you want to be sure:

#pragma prefetch var:which-prefetch:#vector-iterations





Prefetching in Visual Studio

void _m_prefetch(void *);

Loads a cache line into cache and sets the cache line state to **exclusive**.



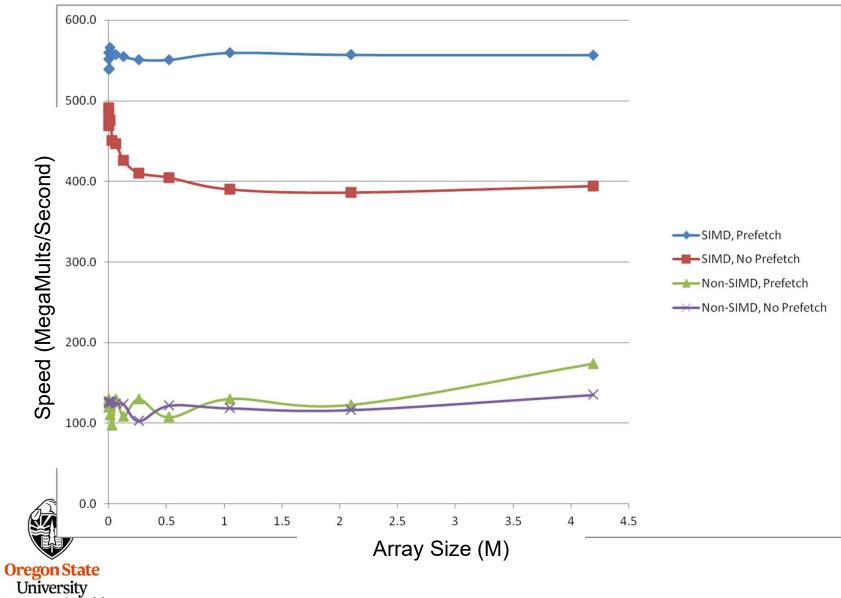
University Computer Graphics

Array Multiplication Example

Length of Arrays (NUM): 1,000,000 Number of pairs of floats processed per SIMD call (SIMDSIZE): 4 Prefetch Distance (PD): 32

```
for( int i = 0; i < NUM; i += SIMDSIZE)
{
    ___builtin_prefetch ( &A[ i+PD ], WILL_READ_ONLY, LOCALITY_LOW );
    __builtin_prefetch ( &B[ i+PD ], WILL_READ_ONLY, LOCALITY_LOW );
    __builtin_prefetch ( &C[ i+PD ], WILL_READ_AND_WRITE, LOCALITY_LOW );
    SimdMul( &A[ i ], &B[ i ], &C[ i ], SIMDSIZE);
}</pre>
```





Computer Graphics