How to Debug Inclusivity Bugs? An Empirical Investigation of Finding-to-Fixing with Information Architecture

Mariam Guizani guizanim@oregonstate.edu Oregon State University Oregon, USA

Abrar Fallatah fallataa@oregonstate.edu Oregon State University Oregon, USA Igor Steinmacher igorsteinmacher@gmail.com Northern Arizona University Arizona, USA

Margaret Burnett burnett@engr.orst.edu Oregon State University Oregon, USA Jillian Emard emardj@oregonstate.edu Oregon State University Oregon, USA

Anita Sarma sarmaa@oregonstate.edu Oregon State University Oregon, USA

ABSTRACT

Background: Although some previous research has found ways to *find* inclusivity bugs (biases in software that introduce inequities among cognitively diverse individuals), little attention has been paid to how to go about *fixing* such bugs. We hypothesized that Information Architecture (IA)—the way information is organized, structured and labeled—may provide the missing link from finding inclusivity bugs in information-intensive technology to fixing them.

Aims: To investigate whether Information Architecture provides an effective way to remove inclusivity bugs from technology, we created *Why/Where/Fix*, an inclusivity debugging paradigm that adds inclusivity fault localization via IA.

Method: We conducted a qualitative empirical investigation in three stages. (Stage 1): An Open Source (OSS) team used the Why (which cognitive styles) and Where (which IA) parts to guide their understanding of inclusivity bugs in their OSS project's infrastructure. (Stage 2): The OSS team used the outcomes of Stage One to produce IA-based fixes (Fix) to the inclusivity bugs they had found. (Stage 3): We brought OSS newcomers into the lab to see whether and how the IA-based fixes had improved equity and inclusion across cognitively diverse OSS newcomers.

Results: Information Architecture was a source of numerous inclusivity bugs. The OSS team's use of IA to fix these bugs reduced the number of inclusivity bugs participants experienced by 90%.

Conclusions: These results provide encouraging evidence that using IA through Why/Where/Fix can help technologists to address inclusivity bugs in information-intensive technologies such as OSS project infrastructures.

KEYWORDS

Diversity, Information Architecture, Open Source Software

1 INTRODUCTION

Although in recent times diversity initiatives have become common, sometimes we forget *why* diversity is important to so many organizations. Besides social justice reasons, what many organizations hope to gain from diverse backgrounds (cultural, ethnic, education, gender, etc.) is diversity of information and of thought [42]—i.e., *cognitive diversity*. Diversity's accompanying diversity of thought has been shown to have many positive effects to organizations, including better ability to innovate, better reputation as ethical corporate citizens,

and a better "bottom line" for businesses [29, 40, 42]. However, efforts to support diversity rarely consider either cognitive diversity or inclusivity of technology environments.

In this paper, we consider these aspects together: how to *increase* support for *cognitive diversity* within *technology environments*, especially information-heavy ones. The setting for our investigation is an information-heavy environment that is particularly challenged in attracting diverse populations: Open Source Software (OSS) communities. Prior research has investigated inclusivity issues affecting OSS [5, 12, 26, 32, 36, 45, 47, 58], but has not focused on how to *debug* OSS projects' *technology/infrastructure* to improve support for cognitive diversity.

A debugging perspective suggests that OSS practitioners who want to improve inclusivity of their project's infrastructure will need three capabilities. (1) First, they need to find "inclusivity failures" (analogous to testing [1]). Since the failure is about inclusivity (not about producing a wrong output), OSS practitioners will also need to be able to discern *why* the observed phenomenon is considered an inclusivity failure. (2) Second, the practitioners will need to tie an inclusivity failure to *where* the "inclusivity fault(s)" occur (analogous to fault localization [3]); so that (3) the inclusivity faults can be *fixed* to stop the associated inclusivity failure from occurring. In this paper, we term this set of inclusivity debugging capabilities as "Why/Where/Fix", and investigate the efficacy of supporting it, especially the "Where" capability.

Debugging requires a definition of a bug, and we derive our definition from the testing community's notion of a software failure. According to Ammann and Offutt "Failure is defined as external, incorrect behavior with respect to the requirements or [...] expected behavior" [1]. Building upon this definition, our requirement is inclusivity across diverse cognitive styles, so we define *inclusivity failures/bugs* as user-visible features or system workflows that do not equitably support users with a diversity of cognitive styles. As with Ammann/Offutt's definition, an inclusivity bug is a barrier but not necessarily a "show-stopper". That is, if groups of users eventually complete their tasks but disproportionately experience barriers along the way (e.g., confusion, missteps, workarounds), these too are inclusivity bugs.

Regarding finding such inclusivity bugs and the "Why" of them, we leverage GenderMag [11], a validated inspection method [39, 60] with a dual gender/cognitive focus. GenderMag integrates finding an inclusivity bug with its "Why", because using GenderMag includes identifying cognitive mismatches that pinpoint which users disproportionately run into barriers using a system. In this paper's investigation, we worked with an OSS team who drew upon GenderMag to detect inclusivity bugs in their project's technology infrastructure.

After finding a bug, the next step in debugging is to figure out what and where a bug's causes are, referred to as "faults" in SE literature. According to Avizienis et al. [3] a fault is the underlying cause of an error, a condition that may lead to a failure; and fault localization is the act of identifying the locations of faults. Building upon these definitions, we define an *inclusivity fault* as the userfacing components (e.g., UI elements, user-facing documentation, workflow) of the system that produced an inclusivity bug; and *inclusivity fault localization* as the process of identifying the locations of these faults in these user facing components.

For Why/Where/Fix's "Where", we devised an inclusivity fault localization approach based on Information Architecture (IA) [35]. A project's IA is its "blueprint" for the structure, arrangement, labeling, and search affordances of its information content, and is especially pertinent in information-rich environments [51]. Although substantial research exists on how Information Architectures can support usability, navigation, and understandability [18, 21, 27, 33, 48], research has not considered how different Information Architectures do or do not support populations with diverse cognitive styles, or how IA can be used for inclusivity fault localization.

To use IA to tie together the above "Why" and "Where" foundations to point to the fixes, we supplemented the GenderMag process for finding inclusivity bugs with a mechanism by which evaluators specified any IA elements (the faults) implicated in the inclusivity bugs found along the way. Thus, the Why/Where/Fix process is: find the bugs using cognitive styles, which contribute the Why (using GenderMag), enumerate the implicated IA elements involved in the bug (Where), and change those IA elements (Fix).

Our empirical investigation of IA's effectiveness in such a debugging process took place in three stages. In Stage One (Why \rightarrow Where), we worked with an OSS team who used GenderMag to detect cognitive inclusivity bugs in their project's infrastructure, to investigate *RQ1: Is IA implicated in inclusivity bugs? If so, how?* In Stage Two (Where \rightarrow Fix), the OSS team changed the project infrastructure's IA using what they had learned in Stage One, which enabled us to investigate *RQ2: Can practitioners use IA to fix inclusivity bugs? If so, how?* In Stage Three (Lab Participants), we brought OSS newcomers into the lab to investigate whether the inclusivity bugs the team found in RQ1 actually arose with the OSS newcomers; and whether the team's IA changes from RQ2 aiming to fix the inclusivity bugs actually decreased the inclusivity bugs those newcomers experienced.

The primary contributions of this paper are:

The first work to empirically investigate an inclusivity debugging paradigm (Why/Where/Fix) with a fault localization component.
 The first work to empirically investigate whether Information Architecture can itself be the cause of inclusivity bugs.

(3) The first work to investigate ways OSS projects can change their infrastructures' Information Architecture to fix inclusivity bugs.

2 BACKGROUND AND RELATED WORK

2.1 Information Architecture

The term "Information Architecture" was first coined in the mid-70's as a way of "making the complex clear" [61]. This paper follows the definition of Morville and Rosenfeld [35], often referred to as the "bible" of IA. That work defines IA as a set of four component systems (Figure 1).

The first is the *Organization System* (*Org*), analogous to the architectural arrangement of a building's "rooms", has an organization scheme *OrgScheme* and an organization structure *OrgStruct*. The organization scheme is the way content is arranged or grouped (e.g., alphabetical, by task, by topic, etc.) An architect chooses the scheme according to the situations they want the Information Architecture to support, such as alphabetical (*OrgScheme-Alpha*) to support exact look-ups, or task-based (*OrgScheme-Task*) to facilitate high priority tasks. The organization structure defines the relationship between content groups (e.g., hierarchical (*OrgStruct-Hierarchy*)).

Second, the *Navigation System* (*Nav*), analogous to adding doors and windows to a building, enables users to traverse the information groupings and structure. Some of the navigation system is embedded in the information content (e.g., contextual links (*Nav-ContextualLink*)), while others are supplemental (e.g., site maps). Third, the *Labeling System* (Label) adds signposts (also known as "cues" in Information Foraging literature [43]) to the "doors", such as the labels on contextual links (*Label-ContextualLink*), headers (*Label-Header*), cues/keywords (*Label-IndexTerm*), etc. Fourth, the *Search System*, when provided, supplements the rest of the Information Architecture, to enable users to retrieve information using a particular term or phrase.

While the majority of IA research has focused on the design and evaluation of websites, some have explored other domains also. For example, IA has been used in the design of usable security tools [14], as the basis of a semantic web structuring tool [7, 8, 16], to investigate the accessibility, use and reuse of information across multiple devices [37], to evaluate different information visualization tools [30] and screen-reader navigation for mobile applications [20, 62].

One body of research has compared IA to other attributes of information sites. For example, Aranyi et al. qualitatively analyzed end users' verbalization as they evaluated a news website; the actual content and its IA were found to be the main problems [2]. Petri

*Organization *Navigation		*Labeling	Search		
"Building rooms"	"Adding doors and windows"	"Adding door signs"	"Asking for directions"		
* <u>Scheme</u> : Rationales behind content grouping (e.g., *topic, *task)	* <u>Embedded</u> : Inherent to the structure of a system (e.g.,*contextual link)	Labels of (e.g., *contextual link, *header, *index term)	Supplements the IA systems by allowing information retrieval using particular terms		
* <u>Structure</u> : Relationship between content groups (e.g., *hierarchy)	Supplemental: Auxiliary to the structure of a system (e.g., site map)		or phrases (e.g., search engine)		

Figure 1: IA's four component systems [35]. The organization and navigation systems have subsystems (underlined). *s mark IA (sub)systems and elements used in this paper. and Power's study likewise found prominent IA problems when evaluating six government websites, with IA accounting for about 9% of the bugs both users and experts reported [41].

Other IA research has evaluated the usability of different subsets (organizational vs. labeling schemes) of IA. For example, Gullikson et al. evaluated the IA of an academic website and reported that although participants were satisfied with the content of the site, they found its (IA) labeling to be confusing [22], and were especially dissatisfied with the IA's organization system. Resnick and Sanchez found that user-centric labels significantly improved user performance and satisfaction as compared to user-centric organization, which only improved performance if labels were of low quality [46]. Similarly, others have found navigation success depends more on the quality of labels than the structure of a page [34, 52].

Of particular interest is IA research on supporting diverse population. Lachner et al. used IA to promote cultural diversity and used Hofstede et al. power distance cultural dimension [25] to design and evaluate culturally-specific collaborative Q&A websites [28]. Accessibility and IA has been studied by others. Swierenga et al. showed that IA's organization and labeling system create barriers for visually impaired and low-vision individuals [57]. A multitude of research [4, 17, 49, 50, 59, 62] has investigated IA auditory systems for designing and evaluating accessible websites for low-vision users. Ghahari et al., for example, showed how topic- and list-based aural navigation strategies can enhance user's navigation effectiveness and efficiency [49]. However, we cannot locate any research on how IA can support cognitive diversity.

2.2 Diversity and the GenderMag Method

GenderMag, a method used to find and fix inclusivity bugs, provides a dual lens—gender- and cognitive-diversity—to evaluate workflows. It considers five dimensions ("facets" in GenderMag) of cognitive styles (Table 1), each backed by extensive foundational research [11, 56]. Each facet has a range of possible values. A few values within each facet's range are brought to life by the three GenderMag multipersonas: "Abi", "Pat", and "Tim." Abi's facets are statistically more common among women than other people, Tim's are statistically more common among men, and Pat has a mix of Abi's/Tim's facets plus a few unique ones.

Each persona is a "multi-"persona [24] in that their demographics can be customized to match those of the system's target audience. For example, any gender can be assigned to any of them, any photo(s) can be inserted, any pronoun can be integrated (e.g., she/her, he/him, they, ze, etc.), any educational background, etc. Note that even when Abi, Pat, and Tim are assigned identical demographics, each represents a *cognitively different subset* of a system's target users, because each has a different combination of facet values. Figure 2 shows portions of the OSS team's customization of Abi, which they used in Stage One.)

Evaluation teams, such as the OSS team in this paper, use Gender-Mag to walk through a use-case in the project they are evaluating using Abi, Pat, or Tim. At each step of the walkthrough, the team writes down the answers to three questions: (1) whether <Persona> would have the subgoal the project owners hoped for and why, (2) whether <Persona> would take the action the project owners hoped for and why, and (3) if <Persona> did take the hoped-for action, would they know they did the right thing and were making progress toward their goal, and why. When the answer to any of these questions is negative, it identifies a potential bug; if the "why" relates to a particular cognitive style, this shows a disportionate effect on people who have that cognitive style—i.e., an *inclusivity bug*. Thus, a team's answers

Table 1: The GenderMag cognitive facet values for each persona. The research behind each facet is enumerated in [11].

Facet	Cognitive facet value for each persona
гасеі	
IS	Uses technology <i>Abi</i> : Only as needed for the task at
ior	hand. Prefers familiar and comfortable features to keep
vat	focused on the primary task.
Motivations	<i>Tim</i> : To learn what the newest features can help
Z	accomplish.
	Pat: Like Abi in some situations and like Tim in others.
	Abi: Lower self-efficacy than their peers about
	unfamiliar computing tasks. If tech problems arise, often
	blames self, and might give up as a result.
Ň	<i>Tim</i> : Higher self-efficacy than their peers with
Self- Efficacy	technology. If tech problems arise, usually blames the
S. Effi	technology. Sometimes tries numerous approaches
	before giving up.
	Pat: Medium self-efficacy with technology. If tech
	problems arise, keeps on trying for quite awhile.
	Abi and Pat: Risk-averse, little spare time; like familiar
е п	features because these are predictable about the benefits
Attitude Foward Risk	and costs of using them.
_tti Ri	Tim: Risk tolerant; ok with exploring new features, and
4, L ·	sometimes enjoys it.
_	Abi and Pat: Gather and read everything
Information Processing	comprehensively before acting on the information.
essi	<i>Tim</i> : Pursues the first relevant option, backtracking if
lon occ	needed.
In P	
	Abi: Learns best through process-oriented learning; (e.g.,
b 0	processes/algorithms, not just individual features).
e e	Tim: Learns by tinkering (i.e., trying out new features),
earning Style	but sometimes tinkers addictively and gets distracted.
Le S	Pat: Learns by trying out new features, but does so
	mindfully, reflecting on each step.

Abi (Abigail/Abishek)



Abi is a second-year engineering student... She is comfortable with the technologies she uses regularly... She is interested in branching out to the world of open source..., but their software systems are new to her... She likes Math...

Abi's facets are listed and described here

Figure 2: Portions of the OSS team's Abi persona. The photo(s) and blue text are customizable; the black text is not. Abi's facets (gray block) are as per Table 1. (The supplemental document [15] includes the full Abi persona used in Stage One.)

to these questions become their inclusivity bug report, which they can then process and prioritize in the same way they would do with any other type of bug report.

GenderMag has shown good reliability (precision), with falsepositive rates of 5% or lower [11, 60]. The method and its derivatives have been used in a variety of domains, including university webware, educational software, digital libraries, search engines [11, 13, 23, 53, 60]. Particularly pertinent to this paper, GenderMag has been used to investigate various software tools' support for gender diversity and/or cognitive inclusivity [19, 32], including Open Source tools. For example, in one study, when OSS professionals analyzed their projects' infrastructures, over 80% of the barriers they found had gender biases (or inclusivity bugs), and these biases were then confirmed by OSS newcomers [39].

However, prior work has left largely to the practitioners' judgment how exactly to fix such inclusivity bugs (e.g., [60]). This paper aims to pave a path from finding to fixing with an IA-based paradigm to systematically localize inclusivity faults.

3 METHODOLOGY

We conducted a qualitative empirical investigation to analyze whether changing the IA of an OSS project infrastructure would help support newcomers across a range of diverse cognitive styles.¹ We refer to the OSS project in our investigation as Project F and to its team as Team F. The empirical investigation had three stages:

- Stage One (Why → Where): We worked with Team F to detect IA-based inclusivity bugs.
- Stage Two (Where → Fix): Team F derived IA-based cognitive diversity-inspired fixes to Project F's Information Architecture.
- Stage Three (Lab participants): We brought OSS newcomers into the lab to compare their success working with the original Project F vs. the new version of Project F.

For Stage One, we supplemented the GenderMag method (Section 2.2) by adding the following IA-based Where question: "What in the UI helped/confused <Persona> in this step?" Both the original and IA-supplemented GenderMag forms are provided in the supplemental document [15].

Team F used this IA-supplemented GenderMag method to detect inclusivity bugs in the IA (Stage 1). Following common GenderMag practices [23], Team F selected "Abi" as their persona, which they customized to have a background consistent with being an OSS newcomer (recall Figure 2). The study materials are provided in the supplemental document [15].

3.1 Stage 1 (Team F, RQ1): Why \rightarrow Where

In Stage One, Team F worked with two researchers, using the IAsupplemented GenderMag method, to analyze the four use-cases that were relevant for Project F (shown in Table 2).

The analysis not only produced a list of likely inclusivity bugs but also localized IA-based faults that could produce these bugs. Team F then decided which of the bugs to take forward into the next stage of the investigation based on the following criteria: (1) the bug had at least one cognitive facet that the Information Architecture did not support; and (2) the bug was associated with the project itself and *not* the UI of the hosting platform (e.g., GitLab, GitHub). They ultimately selected 6 bugs (last column of Table 2).

Along the way, Team F had noticed some general usability bugs not related to any cognitive facet. To prevent these from influencing Stage Three, Team F fixed these bugs and brought the project up to GitHub's recommended content standards [38], resulting in the prototype we call the *Original* version.

Table 2: The four use-cases and associated bugs. Team F provided these use-cases, which were important to their project.

Use-Case	Descriptions	Bugs
U1-Find	Finding an issue to work on	Bug 1 & 2
U2-Document	Contribute to the documentation	Bug 3
U3-FileIssue	File an issue	Bug 4
U4-Setup	Set up the environment	Bug 5 & 6

3.2 Stage 2 (Team F, RQ2): Where \rightarrow Fix

Team F then derived fixes for each of these 6 bugs by changing the IA elements they had identified as the probable causes of the bugs, so as to better support the previously unsupported cognitive facets without loss of support for the supported facets. (Note that nobody on Team F had HCI training, so the only HCI resource they could draw upon in deriving their fixes was what they had learned from their Stage One analysis.) We refer to the "fixed" version of Project F as the *DiversityEnhanced* version.

3.3 Stage 3: Lab participants (RQ1+RQ2)

We then brought OSS newcomers into the lab to investigate: (1) whether OSS newcomers trying to use the Original version would run into the bugs Team F had found in the Original version, and (2) whether the IA fixes Team F had derived for the DiversityEnhanced version would actually improve support for cognitively diverse OSS newcomers.

We recruited the OSS newcomers from a large US university. Our recruiting criteria were people with no prior experience contributing to OSS projects. All 31 respondents came from a variety of science and engineering majors. Because the investigation focuses only on cognitive diversity (not on disabilities), we did not seek out participants with any particular cognitive style or with a disability. Because none of the experimental tasks required programming, we did not collect their programming experience.

Participants filled out a cognitive facet questionnaire [9, 19, 60] (provided in our supplemental document [15]) in which participants answered to Likert-scale items about their cognitive styles. We used the questionnaire responses to select 18 of these respondents focusing on sampling a wide range of cognitive styles (Figure 3). Of the 18 selected participants, 8 identified as women, 9 identified as men, and one participant declined to specify their gender.

We assigned participants to the Original or DiversityEnhanced treatments, balancing the cognitive styles between the treatments based on the participants' cognitive facet questionnaire responses. Because facet values are relative to one's peer group, the median response for each facet served to divide closer-to-Abi facet values from closer-to-Tim facet values. This produced identical facet distributions (Figure 4) for both groups.

¹We did not *recruit* participants with any particular cognitive style as a criterion; rather, we *collected* cognitive style data as part of the investigation.

We audio-recorded each participant as they talked-aloud while working on the use-cases (presented earlier in Table 2). We transcribed the recordings, and counted how often the participants encountered one of the 6 bugs that Team F had attempted to fix.

Also, to enable comparing their *in-situ* reactions to their cognitive facet questionnaire responses, we used the facets to code what participants verbalized when they encountered these bugs. For example, we coded P2-O's verbalization "...*this leads me to a page with the bare minimum of instructions... I have no idea where to go from here*" as "learning style: process-oriented", which aligned with their questionnaire response. To ensure reliability of the coding, two researchers independently coded 20% of the data and calculated IRR using the Jaccard index. Jaccard, a measure of "consensus" interrater reliability [55], is useful when multiple codes per segment are used, as in our case. The consensus level was 90.2%. Given this level of consensus, the researchers split up coding the remainder of the data.

At the end of the session, participants filled out a subset of the System Usability Scale (SUS) survey [6] (supplemental document [15]).

4 RESULTS

We begin with "whether" answers to both research questions—for RQ1, *whether* Information Architecture was implicated in the inclusivity bugs, and for RQ2, *whether* Team F's IA fixes increased inclusivity for OSS newcomers.

As Table 3 shows, both answers were yes. Regarding RQ1, with the Original version, OSS newcomers ran into inclusivity bugs in the Information Architecture 20 times. Regarding RQ2, Team F's inclusivity fixes to the IA reduced the number of inclusivity bugs experience in the DiversityEnhanced version to only 2. In total, Team F's IA fixes cut the number of bugs participants experienced by 90% (Table 3).

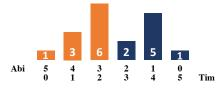


Figure 3: Number of participants with more Abi facets (left half, orange) or more Tim (right half, blue). For example: the first column says that 1 participant had 5 Abi facets and no Tim facets. Table 1 explains Abi, Tim, and their facets.




Figure 4: Number of participants with Abi (bottom, orange) vs. Tim (top, blue) facets who used the Original (columns 1-5) vs. DiversityEnhanced (columns 6-10) versions of the OSS project. (The two distributions are identical.)

To answer the *how* aspects of our RQs, Table 4 summarizes, for each bug, Team F's *Why* analyses (first column) of the cognitive facets involved in the bug, their *Where* analyses to localize the faults to IA elements (second column), and their IA *Fixes* (third column). The following sections discuss them in depth.

4.1 Bug 1 & 2 in Depth: Issues with the "issue list"

The first two rows in Table 4 show how Team F addressed Bug 1 & 2, the IA-based inclusivity bugs that Team F identified in Stage One in the context of use-case U1-Find (finding a task to work on). As Table 4 shows, for Bug 1, Team-F predicted that Abi-like newcomers would face problems in understanding the *process* of finding an issue. Team F's Stage One *why* analysis (Table 4 row 1 col. 1) pointed out that the lack of information about finding an issue could be problematic to comprehensive information processors, risk averse, or process-oriented newcomers. As Stage Three Participant <u>1</u> using the <u>O</u>riginal version later put it:

P1-O: "I just feel like I wouldn't have enough to go on."

Team F localized the fault (*wheres*, Table 4's row 1 col. 2) to the IA's link labeling (*Label-ContextualLink*) and to the absence of keywords (*Label-IndexTerm*), which could lead newcomers to follow wrong link(s) and never obtain the kind of information they were seeking.

Once a newcomer was past Bug 1, Team F predicted that the Issue List provided little information to enable newcomers to select an issue appropriate to their skills (Bug 2). Team F's *why* analysis showed that this bug would be particularly pertinent to newcomers with a comprehensive information processing style, low self-efficacy, or risk aversion.

Team F localized the fault behind Bug 2 (IA *wheres*) to the issue list's nondescript titles, uninformative descriptions, and limited labeling. Team F realized that, with this IA, the Issue List gave little indication as to whether an issue would fit a newcomer's skill level (*Label-IndexTerm, Label-Header*). Stage Three proved Team F to be right: Bug 1 & 2 did affect several participants (Figure 5):

P1-O: "...I don't really know...I would say if I had to fix [an issue from the issue list], I'd probably just ask someone for help."

To fix Bug 1 (Table 4 rol 1 col. 3), Team F made several changes to the IA. They created better cues for the link to the contribution guidelines by changing its label (*Label-ContextualLink*) from the file name ("contributing.md") to "contributing guidelines" and including additional keywords about what to expect from the link. They also modified the IA of the "contributing.md" to point out specific task-oriented instructions for finding an issue (*OrgScheme-Task*) including a header (*Label-Header*)–"Find an issue" (Fig 6), a link to the "issue list"(*Nav-ContextualLink*, *Label-ContextualLink*), and

Table 3: The number of participants who ran into the bug(s), out of the 9 participants per group.

Bug ID	Original	DiversityEnhanced
Bug 1 & 2	9/9	1/9
Bug 3	2/9	0/9
Bug 4	0/9	0/9
Bug 5 & 6	9/9	1/9
Total bugs encountered	20	2

Table 4: For each use-case's bug(s), excerpts from Team F's Stage One analysis, the Bug's Why's (facets impacted), Where's (IA involved), and their Stage Two IA fixes.

	Bug's Why: Facets	Bug's Where: IA involved	Bug's Fixes and IA elements changed	
U1-Find Bug 1		" <u>may click [the wrong link]</u> " IA: Label-ContextualLink, Label-IndexTerm	 In README.md: Label-IndexTerm: added cue/keyword to guide to "contribut finding an issue. Label-ContextualLink: changed a link label to clarify what i In contributing.md: Nav-ContextualLink, Label-ContextualLink: added a link to Label-IndexTerm: added cues/keywords to guide issue choice OrgScheme-Task, Label-Header: added a header following 	t leads to. the "issue list". ce.
5			organization scheme. - Other: added more information.	See Figure 6
2	"just from the titles she is not getting as much info as she wantsnot a good enough description, might think of	"labels will help, <u>but there aren't</u> <u>labels for every issue</u> like 'good for newcomer'. <u>Headings are missing info</u> should be a bit more detailed"	 In the issue list: <i>Label-IndexTerm</i>: added labels to aid issue selection. <i>Label-Header</i>: improved issue headers to be more description. 	ive.
	giving up"	IA: Label-IndexTerm, Label-Header	- Other: improved issues' descriptions.	See Figure 7
-Docu Bug	Facets: Info, SE, Risk "[The instructions are] all about technical contributions, nothing about documentation changes [So] she may think that she needs to do all the technical setup before editing the README (which is a lot)" Facets: Motiv, Learn, SE, Risk	"README and contribute files may confuse her. The README is here but there is no clear <u>indication [cue/</u> <u>keyword] of what she needs to do</u> to change the file." <i>IA: Label-IndexTerms</i>	 In README.md: Label-IndexTerms: added cue/keyword to guide to "contrib documentation contributions. In contributing.md: Label-IndexTerm: added cues/keywords to guide a docume Nav-ContextualLink: linked to additional information. OrgScheme-Task, Label-Header: added a header that follow organization scheme. Other: added more information. 	ntation contribution.
U3-FileIssue Bug 4		"doesn't say where to find the issue listMaybe adding an <u>indication [cue/ keyword] or a link</u> would be helpful." <i>IA: Label-IndexTerm,</i> <i>Nav-ContextualLink,</i> <i>Label-ContextualLink</i>		sue.
U4-Setup Bug 5	" nothing that explicitly says set up the envShe would read through step 0 and think it's not for mac [OS]." Facets: Info, SE, Risk	"no hint [cue/keyword] about how to set up the environment in the readme More about Ubuntu and Linux and not about <u>Windows</u> and <u>Mac</u> maybe this file needs to be more high level." <i>IA: Label-IndexTerm,</i> <i>OrgScheme,</i> <i>OrgStruct</i>	 In README.md: Label-IndexTerm: added cue/keyword to "contributing guide up the environment. In contributing.md section "Help us with code": OrgStruct-Hierarchy: restructured section with an extra lay Nav-ContextualLink, Label-ContextualLink: added links to OrgScheme-Topic: reorganized the section to follow a topic-based organization scheme. 	er of abstraction.
	" <u>No explanation</u> about the different things to install and <u>where to install them</u> ". <i>Facets: Info, Motiv, Learn,</i>	"sees all this code and does not know where and how to run it. Maybe <u>a hint</u> <u>about using the terminal [cue/</u> <u>keyword]</u> and copying and pasting the code would be helpful."	 In OS instruction sub-pages: - Label-IndexTerm: added cues/ keywords about where to ex - Other: added additional explanation about each command. 	ecute commands.

additional keywords (*Label-IndexTerm*) to add support for processoriented and risk-averse newcomers.

Team F fixed Bug 2 (Table 4 row 2 col. 3) with improved issue headers and labels (*Label-Header, Label-IndexTerm*). The labels signaled attributes of the open issues in the project (Figure 7). Team F also rewrote some of the issue descriptions to support newcomers with a comprehensive information processing style.

In Stage Three, the participants showed that Bug 1 & 2 were pervasive; *all* participants using the Original version faced problems related to Bug 1 and/or 2 (Figure 5). This raises the question of whether the bugs were inclusivity bugs, i.e., *disproportionately* affected people with particular cognitive styles.

Figure 5 answers this question. Counting up the colored outlines, which show which facets Stage Three participants verbalized *when they ran into those bugs*, shows that Bug 1 & 2 disproportionately impacted Abi-like facet values: 74% (14/19) of the facets participants

How to Debug Inclusivity Bugs? An Empirical Investigation of Finding-to-Fixing with Information Architecture

| Motiv | SE* | Risk* | Info* |Learn* | Motiv | SE* | Risk* | Info* |Learn* |

P1	•					-	-	-	-	-	P10
P2	•		•			-	-	-	-	-	P11
P3	•					-	-	-	-	-	P12
P4	•			•		-	-	-	-	-	P13
P5		•	•		•	-	-	-	-	-	P14
P6		•									P15
P7				•		-	-	-	-	-	P16
P8			•			-	-	-	-	-	P17
P9						-	-	-	-	-	P18
	Original						Di	versityE	Enhanced	1	

Figure 5: In Bug 1 & 2, all Original participants ran into bugs (left), but only 1 DiversityEnhanced participant (right). Participant ID numbering is from the most Abi-like to the most Timlike.

*: facet the fix(es) targeted; circles | squares: the facet values from the participants facet questionnaire for Abi-like and Timlike facet values respectively; square outline | square outline: Abi-like | Tim-like facet values participants expressed when they run into a bug.



Figure 6: Bug 1 before the fix, the screen appeared as shown without the call-out, giving little guidance on how to find a suitable issue. The fix added the "Find an issue" process description.

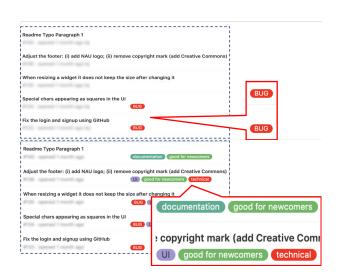


Figure 7: Top: Bug 2 before the fix had only one label ("Bug"). Bottom: The fix added multiple descriptive labels.

verbalized with Bug 1 & 2 were Abi-like facet values (orange square outlines left side of Figure 5).

Although Bug 1 & 2 disproportionately affected participants with Abi-like facet values, targeting these facets helped participants across the entire cognitive style spectrum, *both for Abi-like and Tim-like newcomers* (Figure 5). Further, only one participant of the DiversityEnhanced treatment (P15-D, Figure 5) ran into these bugs compared to all 9 participants in the Original treatment (Table 3).

Even when participants veered off track, the label fixes (*Label-IndexTerm*) (Figure 7) helped them find their way back. For example, P17-D initially chose an issue labeled "good for newcomers" and "technical", but soon found that they would have needed more cod-ing experience. P17-D realized that issues that did not include the "technical" label would be a better fit.

P17-D: "...and in fear of not making the same mistake, I'm just going to go with a [issue], which only says good for newcomers and documentation."

4.2 Bug 3: "I would expect something linear"

When evaluating the documentation contribution use-case (U2-Document), Team F predicted that newcomers might think that they have to go through all the technical setup in order to make any contribution, even a documentation contribution (Bug 3). Team F's *why* analysis (Table 4's third row) pointed to four of Abi's cognitive styles: task-oriented motivations, process-oriented learning, relatively low self efficacy, and risk aversion. Team F localized Bug 3's fault in the IA (*wheres*) to point to the absence of keywords that could guide newcomers in contributing documentation.

In Stage Three, Team F's prediction was borne out: two lab participants did run into Bug 3 (Figure 8). For example:

P2-O (risk-averse as per facet questionnaire responses): "Should I be doing this? Like, should I be coding just to change an N to an M? Seems a little unnecessary?...I'm stuck."

The lack of a task-centric organization scheme for the instructions also impacted P2-O, a process-oriented learner according to their facet questionnaire responses:

P2-O: "I would expect something linear."

As Table 4 row 3 col. 3 summarizes, Team F fixed the IA by mentioning "contributions with documentation" in the README.md (*Label-IndexTerm*), and by organizing information in the contributing.md with a header (*Label-Header*) that followed an (*OrgScheme-Task*). Team F added step-by-step instructions, keywords (*Label-IndexTerm*) and links to detailed information (*Nav-ContextualLink*).

	Motiv*	SE*	Risk*	Info	Learn*	Motiv*	SE*	Risk*	Info	Learn*	
P1	-	-	-	-	-	-	-	-	-	-	P10
P2	•					-	-	-	-	-	P11
P3	-	-	-	-	-	-	-	-	-	-	P12
P4	-	-	-	-	-	-	-	-	-	-	P13
P5			•			-	-	-	-	-	P14
P6	-	-	-	-	-	-	-	-	-	-	P15
P7	-	-	-	-	-	-	-	-	-	-	P16
P8	-	-	-	-	-	-	-	-	-	-	P17
P9	-	-	-	-	-	-	-	-	-	-	P18
	Original						D	iversityE	nhance	d	

Figure 8: For Bug 3, two participants using the Original version ran into problems, but nobody in the DiversityEnhanced treatment did. *, circles, squares: see Figure 5.

The results of Stage Three showed that the changes had positive effects. As Figure 8 shows, although two participants ran into Bug 3 with the Original version, nobody did using the DiversityEnhanced version.

4.3 Bug 4: Where to go to file an issue

For bug 4 (Table 4's fourth row), Team F decided that, in trying to file an issue (use-case U3-FileIssue), newcomers might not know where to go, especially those who are risk-averse, those with comprehensive information processing styles or relatively low self-efficacy (Table 4 row 4 col. 1). The elements of IA *where* the team found these problems were in *Nav-ContextualLink, Label-IndexTerm*, and *Label-ContextualLink* elements.

However, Team F was wrong—in Stage Three, none of the Original version lab participants ran into Bug 4. The reason was a flaw in Team F's analysis of this use-case as it related to newcomers' prior experience. GenderMag analyses are about learnability of a feature set the user does not already know. However, before filing an issue (U3-FileIssue) users have to first review the issue list to "find" if such issue was already reported, and therefore will already be familiar with the "issue list" features. The Stage Three task sequence reflected this prior learning where participants went to the "issue list" in context of an earlier use-case (Finding an issue to work on, U1-Find), as P5-O said:

P5-O: "Since I already spent some time on that issue page [issue list]. That part [filing an issue] was not too hard."

Still, Stage Three had not yet occurred, and Team F made the IA fixes in Stage Two to fix the bug. As Table 4 row 4 col. 3 shows, they made improvements to *Label-IndexTerm, Nav-ContextualLink*, and *Label-ContextualLink* elements, while maintaining the task-based organization scheme (*OrgScheme-Task*). Participants in Stage Three who used the DiversityEnhanced version experienced no problems.

Thus, the question of whether newcomers *would have* run into these problems if they had not previously learned the features remains unanswered. However, the question of whether newcomers ran into problems in the changed version is answered: nobody ran into any problems in the DiversityEnhanced version (Table 3).

4.4 Bug 5 & 6: What, where, and how to set up

In use-case U4-Setup, Team F's analysis revealed Bug 5 (Table 4's fifth row), namely that newcomers with comprehensive information processing style, low self-efficacy, or risk aversion could run into problems finding the setup instructions for their particular operating system (OS). Team F identifed the underlying faults to be the *Label-IndexTerm*, *OrgScheme* and *OrgStruct*, none of which were pointing out where different OSs' setup instructions might be.

Even if a newcomer overcame Bug 5 and found the (right instructions, Team F realized that an OSS newcomer might not necessarily "just know" what each command in the instructions actually did or exactly where to run them (Bug 6: Table 4's sixth row). As the table shows, Team F's *why* analysis suggested that this inclusivity bug could particularly affect a newcomer with *any* of Abi's cognitive style values, due in part to the absence of hints with clarifying keywords (e.g., "command line terminal...") (*Label-IndexTerm*).

Stage Three's results confirmed Team F's predictions: all Original participants ran into one or both of these bugs (Figure 9). Further

emphasizing Team F's prediction, As with the other bugs described so far, when participants ran into the bugs, they verbalized mostly Abi-like facet values: for Bug 5 & 6, 81%(17/21) were Abi-like facet values (orange square outlines left half Figure 9). For example:

P1-O (low-self-efficacy): "I feel like they [the OSS developers] put up barriers because they would want people that really knew what they were doing..."

P1-O (continues): "I'd probably just, like, not work on it."

The lab participants also pointed out mismatches to cognitive styles like process-oriented learning, comprehensive information processing, and risk-aversion to using commands they did not completely understand:

P1-O: "These instructions aren't working super good for me ... if there was explanations a little more."

P3-O: "I don't completely understand ... where to move it [a command] or where to put it."

To address Bug 5, Team F restructured the "Help us with code" section by adding a layer of hierarchy to structurally identify general information about code contributions (*OrgStruct-Hierarchy*). They also reorganized the section topically by OS type (*OrgScheme-Topic*) (Figure 10). Moreover, they added keywords (*Label-IndexTerm*) in the README.md similar to Bug 3's fix, to more clearly guide newcomers to the right setup instructions for their OS. To fix Bug 6,

	Motiv*	SE*	Risk*	Info*	Learn*	Motiv*	SE*	Risk*	Info*	Learn*	
P1	•					-	-	-	-	-	P10
P2	•		•			-	-	-	-	-	P11
P3	•		•			-	-	-	-	-	P12
P4	•					-	-	-	-	-	P13
P5		•						•			P14
P6		•				-	-	-	-	-	P15
P7			•			-	-	-	-	-	P16
P8						-	-	-	-	-	P17
P9						-	-	-	-	-	P18
		Or	iginal				D	iversityE	Inhance	d	

Figure 9: All Original participants but only 1 DiversityEnhanced participant ran into Bug 5 & 6. *, circles, squares: see Figure 5.

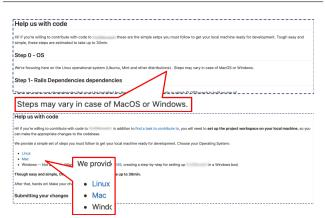


Figure 10: Top: Bug 5 before the fix: no scheme or cues/keywords to enable finding instructions for different OS's. Bottom: Bug 5's fix added topic-based scheme and linked to instructions for each OS.

Team F added explanations to each step in the instructions, in which they made explicit the reason for each step and the need to use a command line terminal for the commands (*Label-IndexTerm*).

Team F's IA fixes paid off: both Abi-like and Tim-like participants improved and the number of participants who ran into problems decreased from 9 to 1, an 89% improvement (Figure 9). Further, although *none* of the Original participants completed the task successfully, *all* participants using the DiversityEnhanced version were able to complete the task—even P14-D, who at first ran into a problem, but overcame it and eventually succeeded.

5 DISCUSSION

5.1 The IA Fixes: Equity and Inclusion

As the results sections have shown, the IA fixes that differentiated the DiversityEnhanced version from the Original version led to a 90% reduction in the bugs that Team F had found to be inclusivity bugs (Section 4's Table 3). However, this leaves unanswered whether these fixes actually contributed to the goals of making the project's infrastructure (1) more *equitable* and (2) more *inclusive*. For example, equitability could be achieved by helping one group at the expense of another, but that would not achieve inclusivity. Team F's goal was to do both.

First we consider equity. A dictionary definition of equity is "the quality of being fair and impartial" [44]. We measured equity analyzing the lab participants' data, because the participants covered an almost equal number of Abi and Tim facets (recall Figure 4: 22 Abi facet values and 23 Tim facet values in each treatment). Thus, if the lab participants' number of "Abi facets" affected by a bug was greater than the number of "Tim facets", or vice-versa, we conclude that the bug was inequitable in the ways it affected the participants.

By this measure, we noticed that Bugs 1 & 2 in the Original version were inequitable: together they affected 14 of participants' Abi facets (orange outlines for Figure 5's Original version), compared to only 5 Tim facets (black outlines). Applying the same measure to the DiversityEnhanced version shows that, although the DiversityEnhanced version was still slightly inequitable—two of participants' Abi facet inequities (2 orange outlines), and zero Tim facet inequities—it was less inequitable than the Original version. Applying the same measures to Bug 3 (Figure 8 - Original: 5 Abi/1 Tim;

Table 5: Inclusivity summary: Team F's IA fixes' effects on the Abi-like facet values (top) and the Tim-like facet values (bot-tom) were all positive, showing that the IA fixes increased the inclusivity of the prototype across all cognitive styles.

+:More successes in Version DE; -:fewer (zero occurrences). Grayed out: nobody with these facets ran into this bug.

Bug ID	Motiv	SE	Risk	Info	Learn
Bug 1 & 2	+	+	+	+	+
Bug 3	+	+	+		+
Bug 4					
Bug 5 & 6	+	+	+	+	+
Bug 1 & 2	+	+	+	+	+
Bug 3	+			+	
Bug 4					
Bug 5 & 6	+	+	+	+	+

DiversityEnhanced: 0 Abi/0 Tim) and to Bugs 5 & 6 (Figure 9 - Original: 17 Abi/4 Tim; DiversityEnhanced 2 Abi/1 Tim) also show that the IA fixes likewise reduced the inequities. Thus, we can conclude that the IA fixes did make Project F's infrastructure more equitable for these use-cases.

Inclusion can be computed using a different measure on the same data. According to the dictionary, inclusion is "the action or state of including or of being included within a group or structure" [44]. Applying this definition to being included by a bug fix, we will conclude that the bug fix was inclusive if the number of lab participants' facets affected by a bug decreased from the Original version to the DiversityEnhanced version for participants' Abi facets *and* for participants' Tim facets.

Applying this measure to Bugs 1 & 2 (Figure 5) reveals that, after the fix, participants' Abi facets affected decreased by 12 (from 14 facets affected to 2). Likewise, participants' Tim facets affected decreased by 5 (from 5 facets affected to 0). Since the number of participants' facets affected decreased for participants' Abi facets *and* for participants' Tim facets, we conclude that the fixes improved inclusivity for these use-cases. Applying the same measures to Bug 3 (Figure 8 - Abi: 5 Original/0 DiversityEnhanced, Tim: 1 Original/0 DivEnhanced) and Bugs 5 & 6 (Figure 9 - Abi: 17 Orig/2 DivEnhanced, Tim: 4 Orig/1 DivEnhanced) shows that they also improved inclusivity for these use-cases. Table 5 summarizes inclusivity results across all facets for these use-cases. As the table shows, for every bug and every facet value, participants' Abi-facets and Tim-facets all ran into fewer barriers in the DiversityEnhanced version.

5.2 What about gender?

In some prior literature (e.g., [60]), analyses of these cognitive styles have revealed gender differences. That was also the case for our Stage Three participants' cognitive styles. The participants displayed a range of facet values, but as in other studies, women's facet values tended more "Abi-wards" than the other participants' (Figure 11). These results agree with previous literature that explain how these facets tend to cluster by gender [11]. These results also, when taken together with Figure 5, Figure 8, and Figure 9, show that most of the facets affected by the bugs were those of the women participants.

However, the SUS usability ratings did not differ much by gender. First, as Table 6 shows, the SUS scores of participants who used the Original project were equally low across gender, which may

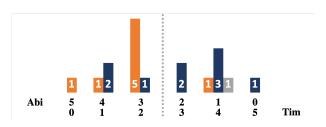


Figure 11: # of women (orange), men (black), and decline-tospecify (gray) with each combination of facets (from facet questionnaire), using the same x-axis scheme (from 5 Abi facets to 5 Tim facets) as Figure 3. Note that the right half of the graph contains only 1 of the 8 women participants.

 Table 6: Participants' SUS rating scores. (Maximum possible for the subset we used: 32.)

	Original	DiversityEnhanced
Men's Average	12 (6 Men)	19 (3 Men)
Women's Average	12 (3 Women)	22 (5 Women)
Gender-not-stated	N/A	32
Overall Average	12	22

suggest that the Original had a long way to go from everyone's perspective. Second, the SUS scores for participants who used the DiversityEnhanced project were much higher across gender, adding to the body of evidence (e.g., [31, 60]) that designing for often-overlooked populations (here, Abi) can benefit everyone.

5.3 The Facet Questionnaire as a Measuring Instrument

As a few other researchers have also done [23, 60], we used the cognitive facet questionnaire (Section 3.3) to collect the lab participants' facet values. We also collected facet values from a second source: participants' verbalization during their tasks. These two sources of data enabled us to consider the consistency of the questionnaire's responses with the facets that actually arose among the participants—a form of validation.

The data comparing participants' facet questionnaire responses with their actual *in-situ* facet occurrences were detailed earlier in Figure 5, Figure 8, and Figure 9. Outline colors depict the *in-situ* facet occurrences that arose; the shape's fill color depicts the participant's questionnaire response for that facet. (No outline color simply means no evidence arose *in-situ* about that facet.) Thus, when an outline color matches the shape's fill color (questionnaire response), then the questionnaire captured that participant's facet value reasonably well for the situations that arose.

Overall, 78% of participants' *in-situ* facet verbalizations aligned with their facet questionnaire responses. Since facet values can be somewhat situational, we would have been surprised if the match had been 100%. These results are encouraging that the facet questionnaire was a reasonable measure of participants' facet values.

6 THREATS TO VALIDITY

As with any empirical research, our investigation has threats to validity. In this section, we explain threats related to our investigation and ways we guarded against them.

During Stage One, Team F reported the issues found in their project from the perspective of one type of newcomer based on GenderMag's Abi persona. Past research has suggested using the Abi persona first [23], since Abi's facet values tend to be more undersupported in software than those of the other personas (e.g., [10]). However, fixing problems from only this persona's perspectives could leave non-Abi-like newcomers less supported than before. We mitigated this risk by empirically evaluating the fixes with both Abi-like and Tim-like newcomers. That said, some cognitive facets are not considered at all by GenderMag personas, such as memory or attention span, which could be particularly pertinent to people with even mild cognitive disorders. Our investigation did not account for those types of cognitive facets.

Another threat is that our investigation is based on four use-cases in a single OSS project, which may not generalize to other usecases, other OSS projects, or other information-rich environments. The relatively small number of participants (18 in total), which was necessary for tractability of qualitative analysis, also threatens generalizability. In addition, our Stage Three investigation was designed as a between-subject study—in which each participant uses only one version of the system—to avoid learning effect and participant fatigue. This design choice could lead to uncontrolled differences between the two participant groups. To partially mitigate this threat, we used participants' facet questionnaire responses to assign them to treatments with identical facet distributions (recall Fig 4).

In Stage Three, the identical sequence of the tasks (use-cases), which reflects the workflow common for OSS contributions [54], may have created learning effects that could have influenced the results. Finally, our comparison of facet questionnaire results against verbalizations had only partial data available, since we coded facets from only participants' verbalizations when they encountered a bug, and P5-O's audio for Bug 1 & 2 were corrupted, so we only had observation notes for that participant.

Threats like these can be addressed only by additional studies across a spectrum of empirical methods that isolate particular variables and establish the generality of findings over different types of OSS projects, populations, and other information rich-environments.

7 CONCLUSION

This paper has empirically investigated the impacts information architecture can have in creating inclusivity bugs in an OSS project's technology infrastructure. The "whether" aspects of our RQ1 results revealed that IA can indeed cause inclusivity bugs in technology. In our investigation, the newcomer participants ran into IA-related inclusivity bugs 20 times (Table 3). Our RQ2 "whether" results also revealed that IA can be part of the solution. In our investigation, Team-F's IA fixes reduced the number of inclusivity bugs the participants experienced by 90% (Table 3).

Team F's *hows* of the above results lay in the fault localization capabilities IA brought to the "Why-Where-Fix" paradigm:

- *IA and where's*: In Stage One, Team F was able to localize the IA where's behind the inclusivity bugs they identified (Section 4 and Table 4).
- *IA and fixes*: In Stage Two, Team F fixed the faults they had localized in Stage One, by changing the IA in the ways detailed in Section 4 and summarized in Table 4. The participants in Stage Three showed that Team F's IA fixes helped *across the cognitive diversity range* of the newcomers in our investigation (Tables 3 and 5).

Key to these results is that these inclusivity fixes lay not in supporting one population at the expense of another, and not in "compromising" to give each population a little less than they need. Rather, as Table 5 illustrated, the fixes produced positive effects across diverse cognitive styles. These results provide encouraging evidence that the Why-Where-Fix paradigm's IA-based approach to localizing inclusivity faults may provide a concretely practical and an effective way to increase the equity and inclusion of information-rich environments like OSS projects. How to Debug Inclusivity Bugs? An Empirical Investigation of Finding-to-Fixing with Information Architecture

REFERENCES

- Paul Ammann and Jeff Offutt. 2016. Introduction to software testing. Cambridge University Press.
- [2] Gabor Aranyi, Paul Van Schaik, and Philip Barker. 2012. Using think-aloud and psychometrics to explore users' experience with a news Web site. *Interacting with Computers* 24, 2 (2012), 69–77.
- [3] Algirdas Avizienis, J-C Laprie, Brian Randell, and Carl Landwehr. 2004. Basic concepts and taxonomy of dependable and secure computing. *IEEE transactions* on dependable and secure computing 1, 1 (2004), 11–33.
- [4] Davide Bolchini, Sebastiano Colazzo, Paolo Paolini, and Daniele Vitali. 2006. Designing aural information architectures. In ACM international conference on Design of Communication. 51–58.
- [5] Amiangshu Bosu and Kazi Zakia Sultana. 2019. Diversity and Inclusion in Open Source Software (oss) Projects: Where Do We Stand?. In *IEEE International* Symposium on Empirical Software Engineering and Measurement (ESEM 2019). IEEE.
- [6] John Brooke. 1996. SUS Quick and Dirty Usability Scale. Usability Evaluation in Industry 189, 194 (1996), 4–7.
- [7] Josep Maria Brunetti. 2013. Design and evaluation of overview components for effective semantic data exploration. In *International Conference on Web Intelligence, Mining and Semantics*. 1–8.
- [8] Josep Maria Brunetti, Rosa Gil, Juan Manuel Gimeno, and Roberto García. 2012. Improved linked data interaction through an automatic information architecture. *International Journal of Software Engineering and Knowledge Engineering* 22, 03 (2012), 325–343.
- [9] Margaret Burnett, Robin Counts, Ronette Lawrence, and Hannah Hanson. 2017. Gender HCI and Microsoft: Highlights from a Longitudinal Study. In *IEEE Symposium on Visual Languages and Human-Centric Computing*. IEEE, 139–143.
- [10] Margaret Burnett, Anicia Peters, Charles Hill, and Noha Elarief. 2016. Finding Gender-inclusiveness Software Issues with GenderMag: A Field Investigation. In ACM Conference on Human Factors in Computing Systems (Santa Clara, California, USA) (CHI '16). ACM, 2586–2598.
- [11] Margaret Burnett, Simone Stumpf, Jamie Macbeth, Stephann Makri, Laura Beckwith, Irwin Kwan, Anicia Peters, and William Jernigan. 2016. GenderMag: A Method for Evaluating Software's Gender Inclusiveness. *Interacting with Computers* 28, 6 (2016), 760–787.
- [12] Gemma Catolino, Fabio Palomba, Damian A. Tamburri, Alexander Serebrenik, and Filomena Ferrucci. 2019. Gender Diversity and Women in Software Teams: How Do They Affect Community Smells?. In ACM/IEEE International Conference on Software Engineering: Software Engineering in Society (Montreal, Quebec, Canada). IEEE Press, 11–20.
- [13] Sally Jo Cunningham, Annika Hinze, and David M Nichols. 2016. Supporting gender-neutral digital library creation: A case study using the GenderMag Toolkit. In International Conference on Asian Digital Libraries. Springer, 45–50.
- [14] André de Lima Salgado, Felipe Silva Dias, João Pedro Rodrigues Mattos, Renata Pontin de Mattos Fortes, and Patrick CK Hung. 2019. Smart toys and children's privacy: usable privacy policy insights from a card sorting experiment. In ACM International Conference on the Design of Communication. 1–8.
- [15] Anonymised for review. 2020. Supplemental Document. https://figshare.com/s/ 36e3d2ca390863402790.
- [16] Roberto García, Josep Maria Brunetti, Antonio López-Muzás, Juan Manuel Gimeno, and Rosa Gil. 2011. Publishing and interacting with linked data. In *International Conference on Web Intelligence, Mining and Semantics*. 1–12.
- [17] Chrysoula Gatsou, Anastasios Politis, and Dimitrios Zevgolis. 2012. Novice User involvement in information architecture for a mobile tablet application through card sorting. In *IEEE Federated Conference on Computer Science and Information Systems (FedCSIS)*. IEEE, 711–718.
- [18] Asif Qumer Gill, Nathan Phennel, Dean Lane, and Vinh Loc Phung. 2016. IoT-Enabled Emergency Information Supply Chain Architecture for Elderly People: The Australian Context. *Information Systems* 58 (2016), 75–86.
- [19] Catarina Gralha, Miguel Goulao, and Joao Araujo. 2019. Analysing Gender Differences in Building Social Goal Models: A Quasi-experiment. In *IEEE International Requirements Engineering Conference (RE 2019)*. 12 pages.
- [20] Mikaylah Gross, Joe Dara, Christopher Meyer, and Davide Bolchini. 2018. Exploring Aural Navigation by Screenless Access. In *Internet of Accessible Things*. 1–10.
- [21] Shelley Gullikson, Ruth Blades, Marc Bragdon, Shelley McKibbon, Marnie Sparling, and Elaine G. Toms. 1999. The Impact of Information Architecture on Academic Web Site Usability. *The Electronic Library* 17, 5 (1999), 293–304.
- [22] Shelley Gullikson, Ruth Blades, Marc Bragdon, Shelley McKibbon, Marnie Sparling, and Elaine G Toms. 1999. The impact of information architecture on academic web site usability. *The Electronic Library* (1999).
- [23] Claudia Hilderbrand, Christopher Perdriau, Lara Letaw, Jillian Emard, Zoe Steine-Hanson, Margaret Burnett, and Anita Sarma. 2020. Engineering Gender-Inclusivity into Software: Ten Teams' Tales from the Trenches. In ACM/IEEE International Conference on Software Engineering.

- [24] Charles G Hill, Maren Haag, Alannah Oleson, Chris Mendez, Nicola Marsden, Anita Sarma, and Margaret Burnett. 2017. Gender-Inclusiveness Personas vs. Stereotyping: Can We Have It Both Ways?. In ACM Conference on Human Factors in Computing Systems (CHI 17). ACM, 6658–6671.
- [25] Geert Hofstede. 2011. Dimensionalizing cultures: The Hofstede model in context. Online readings in psychology and culture 2, 1 (2011), 8.
- [26] Daniel Izquierdo, Nicole Huesman, Alexander Serebrenik, and Gregorio Robles. 2019. Openstack Gender Diversity Report. *IEEE Software* 36, 1 (Jan 2019), 28–33.
- [27] Flávia Lacerda, Mamede Lima-Marques, and Andrea Resmini. 2017. An Information Architecture Framework for the Internet of Things. *Philosophy & Technology* (2017), 1–18.
- [28] Florian Lachner, Mai-Anh Nguyen, and Andreas Butz. 2018. Culturally sensitive user interface design: a case study with German and Vietnamese users. In Second African Conference for Human Computer Interaction: Thriving Communities. ACM, 1.
- [29] Meredith B Larkin. 2020. Board gender diversity, corporate reputation and market performance. *International Journal of Banking and Finance* 9, 1 (2020), 1–26.
- [30] Mingran Li, Ruimin Gao, Xinghe Hu, and Yingjie Chen. 2017. Comparing infovis designs with different information architecture for communicating complex information. *Communication Design Quarterly Review* 5, 1 (2017), 43–56.
- [31] Sara Ljungblad and Lars Erik Holmquist. 2007. Transfer scenarios: grounding innovation with marginal practices. In ACM Conference on Human Factors in Computing Systems. ACM, 737–746.
- [32] Christopher Mendez, Hema Susmita Padala, Zoe Steine-Hanson, Claudia Hildebrand, Amber Horvath, Charles Hill, Logan Simpson, Nupoor Patil, Anita Sarma, and Margaret Burnett. 2018. Open Source Barriers to Entry, Revisited: A Sociotechnical Perspective. In ACM/IEEE International Conference on Software Engineering (ICSE 2018). IEEE, 1004–1015.
- [33] Craig S. Miller and Roger W. Remington. 2004. Modeling Information Navigation: Implications for Information Architecture. *Human–Computer Interaction* 19, 3 (2004), 225–271.
- [34] Craig S Miller and Roger W Remington. 2004. Modeling information navigation: Implications for information architecture. *Human-computer interaction* 19, 3 (2004), 225–271.
- [35] Peter Morville and Louis Rosenfeld. 2006. Information architecture for the World Wide Web: Designing large-scale web sites. O'Reilly Media, Inc.
 [36] Dawn Nafus. 2012. "Patches Don't Have Gender": What Is Not Open in Open
- [36] Dawn Nafus. 2012. "Patches Don't Have Gender": What Is Not Open in Open Source Software. New Media & Society 14, 4 (2012), 669–683.
- [37] Gerard Oleksik, Hans-Christian Jetter, Jens Gerken, Natasa Milic-Frayling, and Rachel Jones. 2013. Towards an information architecture for flexible reuse of digital media. In *International Conference on Mobile and Ubiquitous Multimedia*. 1–10.
- [38] Open Source Guides. 2019. Retrieved September 12, 2019 from https://opensource. guide/. Accessed on: Sept-3-2019.
- [39] Susmita Hema Padala, Christopher John Mendez, Luiz Felipe Dias, Igor Steinmacher, Zoe Steine Hanson, Claudia Hilderbrand, Amber Horvath, Charles Hill, Logan Dale Simpson, Margaret Burnett, et al. 2020. How Gender-Biased Tools Shape Newcomer Experiences in OSS Projects. *IEEE Transactions on Software Engineering* (2020).
- [40] Scott E Page. 2019. The diversity bonus: How great teams pay off in the knowledge economy. Princeton University Press.
- [41] Helen Petrie and Christopher Power. 2012. What do users really care about? A comparison of usability problems found by users and experts on highly interactive websites. In ACM Conference on Human Factors in Computing Systems. 2107– 2116.
- [42] Katherine W Phillips, Douglas Medin, Carol D Lee, Megan Bang, Steven Bishop, and DN Lee. 2014. How diversity works. *Scientific American* 311, 4 (2014), 42–47.
- [43] Peter Pirolli. 2007. Information Foraging Theory: Adaptive Interaction with Information. Oxford University Press.
- [44] Oxford University Press. 2019. Lexico US Dictionary. https://www.lexico.com/
 [45] Huilian Sophie Qiu, Alexander Nolte, Anita Brown, Alexander Serebrenik, and Bogdan Vasilescu. 2019. Going Farther Together: The Impact of Social Capital on
- Sustained Participation in Open Source. In ACM/IEEE International Conference on Software Engineering (Montreal, Quebec, Canada) (ICSE '19). IEEE Press, Piscataway, NJ, USA, 688–699.
- [46] Marc L Resnick and Julian Sanchez. 2004. Effects of organizational scheme and labeling on task performance in product-centered and user-centered retail web sites. *Human factors* 46, 1 (2004), 104–117.
- [47] Gregorio Robles, Laura Arjona Reina, Alexander Serebrenik, Bogdan Vasilescu, and Jesús M González-Barahona. 2014. Floss 2013: A Survey Dataset about Free Software Contributors: Challenges for Curating, Sharing, and Combining. In ACM 11th Working Conference on Mining Software Repositories (MSR 2014). ACM, 396–399.
- [48] Álvaro Rocha and Jorge Freixo. 2015. Information Architecture for Quality Management Support in Hospitals. *Journal of Medical Systems* 39, 10 (2015), 125.

- [49] Romisa Rohani Ghahari, Mexhid Ferati, Tao Yang, and Davide Bolchini. 2012. Back navigation shortcuts for screen reader users. In ACM International Conference on Computers and Accessibility. 1–8.
- [50] Romisa Rohani Ghahari, Jennifer George-Palilonis, and Davide Bolchini. 2013. Mobile web browsing with aural flows: an exploratory study. *International Journal of Human-Computer Interaction* 29, 11 (2013), 717–742.
- [51] Louis Rosenfeld, Peter Morville, and Jorge Arango. 2015. Information Architecture: For the Web and Beyond. O'Reilly Media, Inc.
- [52] Paul Van Schaik, Raza Habib Muzahir, and Mike Lockyer. 2015. Automated computational cognitive-modeling: goal-specific analysis for large websites. ACM Transactions on Computer-Human Interaction (TOCHI) 22, 3 (2015), 1–29.
- [53] Arun Shekhar and Nicola Marsden. 2018. Cognitive Walkthrough of a learning management system with gendered personas. In 4th Conference on Gender & IT. 191–198.
- [54] Igor Steinmacher, Tayana Uchoa Conte, Christoph Treude, and Marco Aurélio Gerosa. 2016. Overcoming Open Source Project Entry Barriers with a Portal for Newcomers. In ACM/IEEE International Conference on Software Engineering (ICSE'16). ACM, 273–284.
- [55] Steven E Stemler. 2004. A Comparison of Consensus, Consistency, and Measurement Approaches to Estimating Interrater Reliability. *Practical Assessment, Research & Evaluation* 9, 4 (2004), 1–19.
- [56] Simone Stumpf, Anicia Peters, Shaowen Bardzell, Margaret Burnett, Daniela Busse, Jessica Cauchard, and Elizabeth Churchill. 2020. Gender-Inclusive HCI Research and Design: A Conceptual Review. *Foundations and Trends in Human-Computer Interaction* 13, 1 (2020), 1–69.

- [57] Sarah J Swierenga, Jieun Sung, Graham L Pierce, and Dennis B Propst. 2011. Website design and usability assessment implications from a usability study with visually impaired users. In *International Conference on Universal Access in Human-Computer Interaction*. Springer, 382–389.
- [58] Bogdan Vasilescu, Daryl Posnett, Baishakhi Ray, Mark GJ van den Brand, Alexander Serebrenik, Premkumar Devanbu, and Vladimir Filkov. 2015. Gender and Tenure Diversity in Github Teams. In ACM Conference on Human Factors in Computing Systems (Seoul, Republic of Korea) (CHI '15). ACM, ACM, New York, NY, USA, 3789–3798.
- [59] Markel Vigo and Simon Harper. 2013. Challenging information foraging theory: screen reader users are not always driven by information scent. In ACM Conference on Hypertext and Social Media. 60–68.
- [60] Mihaela Vorvoreanu, Lingyi Zhang, Yun-Han Huang, Claudia Hilderbrand, Zoe Steine-Hanson, and Margaret Burnett. 2019. From Gender Biases to Genderinclusive Design: An Empirical Investigation. In ACM Conference on Human Factors in Computing Systems (Glasgow, Scotland Uk) (CHI '19). ACM, New York, NY, USA, Article 53, 14 pages.
- [61] Richard Saul Wurman and Joel Katz. 1975. Beyond graphics: The architecture of information. AIA Journal 10 (1975), 40–45.
- [62] Tao Yang, Mexhid Ferati, Yikun Liu, Romisa Rohani Ghahari, and Davide Bolchini. 2012. Aural browsing on-the-go: listening-based back navigation in large web architectures. In ACM Conference on Human Factors in Computing Systems. 277–286.