# Evaluating Online Text Classification Algorithms for Email Prediction in TaskTracer

Victoria Keiser baileyvi@eecs.oregonstate.edu Thomas G. Dietterich tgd@eecs.oregonstate.edu

Department of Electrical Engineering and Computer Science

Oregon State University

Corvallis, OR 97331

# ABSTRACT

This paper examines how six online multiclass text classification algorithms perform in the domain of email tagging within the TaskTracer system. TaskTracer is a project-oriented user interface for the desktop knowledge worker. TaskTracer attempts to tag all documents, web pages, and email messages with the projects to which they are relevant. In previous work, we deployed an SVM email classifier to tag email messages. However, the SVM is a batch algorithm whose training time scales quadratically with the number of examples. The goal of the study reported in this paper was to select an online learning algorithm to replace this SVM classifier. We investigated Bernoulli Naïve Bayes, Multinomial Naïve Bayes, Transformed Weight-Normalized Complement Naïve Bayes, Term Frequency - Inverse Document Frequency counts, Online Passive Aggressive algorithms, and Linear Confidence Weighted classifiers. These methods were evaluated for their online accuracy, their sensitivity to the number and frequency of classes, and their tendency to make repeated errors. The Confidence Weighted Classifier and Bernoulli Naïve Bayes were found to perform the best. They behaved more stably than the other algorithms when handling the imbalanced classes and sparse features of email data.

# 1. INTRODUCTION

The TaskTracer system [4] is an intelligent activity management system that helps knowledge workers manage their work based on two assumptions: (a) the user's work can be organized as a set of ongoing activities such as "Write TaskTracer Paper" or "CS534 Class", (b) each activity is associated with a set of resources. "Resource" is an umbrella term for documents, folders, email messages, and so on. The key function of TaskTracer is to tag resources according to the activities to which they are relevant. Once resources are tagged, TaskTracer can help the knowledge worker recover from interruptions, re-find previously-visited resources, and triage incoming email.

Most resources are tagged at the time they are visited by the user based on the "current project" of the user. However, because email arrives asynchronously, it requires a different approach. In previous work [12], we developed and deployed a hybrid learning system that classifies email messages as they arrive. This employs

CEAS 2009 – Sixth Conference on Email and Anti-Spam, July 16-17, 2009, Mountain View, California USA

a standard SVM classifier to make classifications. A companion Bernoulli Naive Bayes classifier provides a confidence estimate, which is employed to decide whether to use the SVM's prediction. The hybrid classifier is integrated into Microsoft Outlook via a VSTO Addin.

While our hybrid classifier is reasonably accurate, it is quite slow. The SVM is trained via the standard batch (SMO) algorithm, which scales approximately quadratically with the number of examples. Hence, as more and more email arrives, the classifier requires unacceptably large amounts of time to train. In addition, batch training requires storing all training examples, which is undesirable for practical and policy reasons.

The goal of this research was to compare six state-of-the-art *online* classifiers to determine which would be best to deploy within TaskTracer. In our work, we made several assumptions:

- Email messages are associated with exactly one class.
- There are hundreds of classes.
- The classifier must be trained online in time linear in the size of the email message and linear in the number of classes.
- The set of classes changes over time as different activities rise and fall in importance.

# 2. ALGORITHMS

Six different text classification algorithms were examined: Bernoulli Naïve Bayes, Multinomial Naïve Bayes, Transformed Weight-Normalized Complement Naïve Bayes, Term Frequency-Inverse Document Frequency Counts, Online Passive Aggressive, and Confidence Weighted.

Bernoulli Naïve Bayes (BNB) is the standard Naïve Bayes classification algorithm frequently used in text classification [10]. BNB estimates for each class c and boolean feature w representing each word, P(w | c) and P(c), where w is 1 if the word appears in the document and 0 otherwise. A document is predicted to belong to the class c that maximizes  $P(c) \prod_w P(w | c)$ , where the product is taken over all words in the lexicon.

Multinomial Naïve Bayes (MNB) is a variation on Bernoulli Naïve Bayes [3] in which w is a multinomial random variable that indexes the words in the lexicon, so P(w|c) is a multinomial distribution. We can conceive of this as a die with a 'face' for each word. A document is generated by first choosing the class according to P(c) and then rolling the die for class c once to generate each word in the document. A document is predicted to belong to the class c that maximizes  $P(c) \Pi_w P(w | c)$ , but now the product w is over all appearances of a word in the document. Hence, multiple occurrences are captured. Rennie et al. introduced the Transformed Weight-Normalized Complement Naïve Bayes (TWCNB) algorithm [9]. This improves MNB through several small adaptations. It transforms the feature count to pull down higher counts while maintaining an identity transform on 0 and 1 counts. It uses inverse document frequency to give less weight to words common among several different classes. It normalizes word counts so that long documents do not receive too much additional weight for repeat occurrences. Instead of looking for a good match of the target email to a class, TWCNB looks for a poor match to the class's complement. It also normalizes the weights.

Term Frequency-Inverse Document Frequency (TFIDF) is a set of simple counts that reflect how closely a target email matches a class by dividing the frequency of a feature within a message by the log of the number of times the feature appears in messages belonging to all other classes. A document is predicted to belong to the class that gives the highest sum of TFIDF counts [3].

Crammer et al [3] introduced the Online Passive Aggressive Classifier (PA), the multiclass version of which uses TFIDF counts along with a shared set of learned weights. When an email message is correctly predicted by a large enough margin, the weights are not changed ("passive"). When a message is incorrectly predicted, the weights are aggressively updated so that the correct class would have been predicted by a margin of 1.

Confidence Weighted Linear Classification (CW) is an online algorithm introduced by Dredze et al [5]. It makes use of a weight vector, which is updated more aggressively for parameters in which the classifier has less confidence and less aggressively for parameters in which it has more confidence.

# **3. PREVIOUS RESEARCH**

Many researchers have studied email classification, particularly in the context of email foldering. Bekkerman et al. [1] compared a variety of algorithms (including MNB and SVMs) on the Enron and SRI/CALO email corpora. Of these, only MNB was a fully online algorithm. They found that SVMs performed the best, with logistic regression (maxent) second, wide-margin Winnow third, and MNB worst. Many authors have studied the performance of Naïve Bayes, SVMs, and Ripper on email classification tasks including Cohen [2], Provost [7], Rennie [8], Kiritchenko and Matwin [6], and Segal and Kephart [11]. To our knowledge, no previous work has compared the broad set of online algorithms evaluated in this paper.

#### 4. DATA SET

The data set consists of email received and tagged (using the TaskTracer user interface) by the second author. Previous research has shown that email folder structures can be difficult to predict, because their semantics can vary greatly. One potential advantage of TaskTracer tags is that they correspond to on-going activities which are likely to be more stable and more predictable than arbitrary user-defined folders. The dataset contains almost 21,000 examples from 380 classes, ranging in size from a single message to 2500 messages.

Feature extraction is performed as follows. One boolean feature is defined for each unique sender/recipient email address, for each unique set of recipients as a proxy for the "project team", and for each unique word in the email subject and body. No stemming is performed. There were a total of 84,247 features. We will refer to this as the Full data set. Many tests are run on a smaller feature set, which omits the words in the body. This yields 21,827 features, and we will call it the NoBody data set. The data sets are otherwise the same, based on the same email messages.

# 5. EXPERIMENTAL PROTOCOL

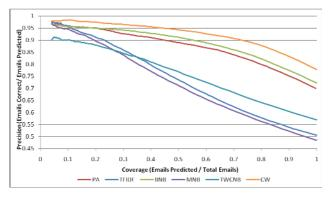
We ran each of the different algorithms on the Full and NoBody data sets. We follow the standard online learning protocol: Messages are processed in the order received. Each message is first predicted by the algorithm and that prediction is scored as correct/incorrect. We retain the confidence of each prediction so that we can produce precision/coverage curves. After prediction, the message with its correct class label is given to the online algorithm to update the classifier.

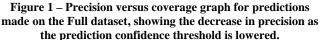
We compute several measures of performance. First, we plot the precision versus the coverage. This is performed by varying a confidence threshold and scoring accuracy of predictions where the confidence was above the threshold. Second, we plot the cumulative error rate at 100% coverage. Third, we performed a series of analyses to understand how accuracy relates to the number of training examples in each class. Finally, we calculate the number of times algorithms make "the same" error repeatedly.

# 6. RESULTS

Figures 1 and 2 show the tradeoff between precision and coverage for each algorithm. On the Full dataset, CW attains the highest accuracy across the range of coverage. On the NoBody dataset, BNB performs slightly better than CW at 100% coverage, but CW is still better at lower coverage levels. MNB performs badly until coverage is very low. TWCNB, PA, and TFIDF all perform very similarly, each performing best among the three at different times, but never outperforming either CW or BNB.

Interestingly, instead of improving across the board with the inclusion of additional data from the email bodies, the results are mixed. On NoBody, the accuracy of BNB increases throughout the range of coverage compared to Full. While CW has higher accuracy at 100% coverage on Full, at lower coverage CW performs better without the bodies. The other algorithms have similarly mixed results, some improving with the use of the bodies and others not.





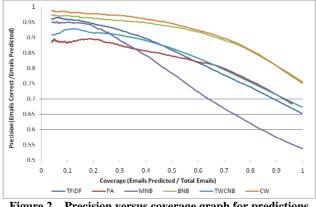


Figure 2 – Precision versus coverage graph for predictions made on the NoBody dataset.

These results indicate that CW with the bodies gives the highest precision. In particular, if we are interested in 90% precision, CW+Full can achieve this with 72% coverage, whereas BNB+NoBody can only achieve this with 67% coverage.

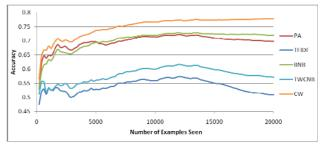


Figure 3 – Progressive results graph comparing how many examples have been seen to the cumulative accuracy to that point on the Full dataset.

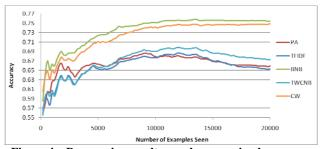


Figure 4 – Progressive results graph comparing how many examples have been seen to the cumulative accuracy up to that point on NoBody dataset.

Figures 3 and 4 show the cumulative accuracy of each classifier on Full and NoBody. On Full, CW begins with a lead, which it maintains throughout the entire course of examples, showing that CW learns relatively quickly in addition to its ability to use the bodies of the email. Backing this conclusion up, on NoBody, CW still shows a very slight initial lead in accuracy, despite BNB's overall lead on NoBody. PA also demonstrates an ability to learn quickly on Full—it is more accurate than BNB for the first 5000 examples before BNB eventually overtakes it. Even on NoBody, PA shows an early advantage over TFIDF and TWCNB after a few hundred examples, which lasts until several thousand examples have been seen. This strengthens the argument that PA learns quickly, despite disadvantages in the long run.

To determine to what extent the number of classes affects the performance of each algorithm, we created a smaller subset of the data in which we retain only data from the 25 most populous classes. The results for the Full and NoBody datasets appear in Figures 5 and 6.

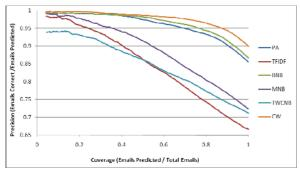


Figure 5 – Precision versus coverage graph for the 25 most populous classes in Full.

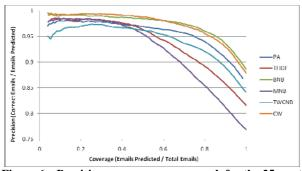


Figure 6 – Precision versus coverage graph for the 25 most populous classes in NoBody.

As expected, all algorithms improve when measured on only the most populous classes. Their relative ordering is essentially the same as on the complete datasets, but some algorithms perform relatively better. For example, PA performs better, suggesting that it is more sensitive to large numbers of classes than the other algorithms. This makes sense, because the version of multiclass PA that we are using just learns a global reweighting of the classspecific TFIDF scores. This apparently breaks down when there are large numbers of classes.

With classes ranging in number of examples from 1 to more than 2500, there is a large variation in how much training each class receives. We examine how the size of each class affects algorithm accuracy by tracking online the average (instantaneous) size of the true class for correct predictions and incorrect predictions, as well as the average (instantaneous) size of the incorrectly predicted class for incorrect predictions. The results are displayed in Table 1. The results show that MNB and TFIDF have a much higher average size for predictions made—they tend to predict the popular classes. TWCNB also shows this same tendency, but to a lesser extent, which makes sense given that this is one of the problems that Rennie's modifications are supposed to overcome. BNB and CW have relatively even average sizes

between the correct task and predicted task in incorrect predictions, showing resilience to class size in predictions made.

 Table 1 – Average sizes of classes at the time that predictions are made for each of the different algorithms.

	Avg Size of Correctly Predicted Class	Avg Size of Correct Class in Incorrect Predictions	Avg Size of Predicted Class in Incorrect Predictions
TFIDF	346	81	532
PA	310	145	314
BNB	280	171	196
MNB	413	68	682
TWCNB	333	91	354
CW	288	146	195

Our final analysis focuses on the problem of repeated errors. In the current TaskTracer system, we sometimes observe that the email predictor seems to have a "favorite class of the day" such that it repeatedly predicts a particular class c regardless of the true class of the email message. We also notice cases where all messages belonging to class c are repeatedly misclassified as various other classes. This pattern of repeated error persists even as the user is continually giving corrective feedback. To determine if algorithms were making predominately the same mistakes, we define a repeated error as two messages that both belong to true class c both being predicted to belong to a different class c'. Figure 7 plots the number of repeated errors as a function of the temporal separation between the pairs of email messages. Specifically, if two misclassified messages are within window size W messages of each other, then they are included in the plot.

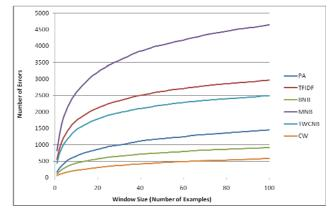


Figure 7 – Graph showing repeated errors within a window of examples, compared to the window size for each algorithm.

This graph shows that MNB, TFIDF and NWCNB are significantly more likely than the other algorithms to make repeated errors. The results suggest that multiclass PA—despite its attractive theoretical basis—does not do all that well at avoiding repeated errors, but CW's performance is impressive.

### 7. CONCLUSION

CW and BNB show the most promise for email classification, with CW generally giving the best performance. Both perform very well on our email data set, showing good performance on both frequent and sparse classes. They also both avoid repeated errors. Conversely, MNB and TFIDF show themselves to be poor choices. The generality of these conclusions is limited by the fact that we only have data from one user, but the size and complexity of this data set provide a basis for eliminating some algorithms from further consideration. We plan to deploy CW, BNB, and PA in a publically-distributed version of TaskTracer later this year.

# 8. ACKNOWLEDGEMENTS

This material is based upon work supported by the Defense Advanced Research Projects Agency (DARPA) under Contract No. FA8750-07-D-0185/0004. Any opinions, findings and conclusions or recommendations expressed in this material are those of the author(s) and do not necessarily reflect the views of the DARPA, or the Air Force Research Laboratory (AFRL). This work was also partially funded by a gift from Intel Corporation.

### 9. REFERENCES

- Bekkerman, R., McCallum, A., and Huang, G. Automatic Categorization of Email into Folders: Benchmark Experiments on Enron and SRI Corpora. *CIIR Technical Report IR-418*, UMass Amherst, 2004.
- [2] Cohen, W. W. Learning rules that classify e-mail. Proceedings of AAAI Spring Symposium on Machine Learning and Information Retrieval, 1996.
- [3] Crammer, K., Dekel, O., Keshet, J., Shalev-Shwartz, S. and Singer, Y. Online Passive-Aggressive Algorithms. *JMLR* 7 (2006), 551-585.
- [4] Dragunov, A. N., Dietterich, T. G., Johnsrude, K., McLaughlin, M., Li, L., Herlocker, J. L. TaskTracer: A Desktop Environment to Support Multi-tasking Knowledge Workers. *IUI2005*, 75-82.
- [5] Dredze, M., Crammer, K., and Pereira, F. In *ICML2008*, (Helsinki, Finland) 2008.
- [6] Kiritchenko, S. and Matwin, S. Email classification with cotraining. Proceedings of the 2001 Conference of the Centre for Advanced Studies on Collaborative Research, 2001.
- [7] Provost, J. Naive-Bayes vs. rule-learning in classification of email. Technical Report *AI-TR-99-284*, University of Texas at Austin, Artificial Intelligence Lab, 1999.
- [8] Rennie, J. ifile: An application of machine learning to e-mail filtering. *Proceedings of KDD-2000 Workshop on Text Mining*, 2000.
- [9] Rennie, J.D.M., Shih, L., Teevan, J. and Karger D.R. Tackling the Poor Assumptions of Naïve Bayes Text Classifiers. In *ICML2003* (Washington D.C.), 2003.
- [10] Russell, S., and Norvig, P. Artificial Intelligence: A Modern Approach. Prentice Hall, 2003..
- [11] Segal, R. and Kephart, J. Incremental learning in swiftfile. *ICML2000*, 2000.
- [12] Shen, J., Li, L., Dietterich, T., and Herlocker, J. A Hybrid Learning System for Recognizing User Tasks from Desktop Activities and Email Messages. *IUI2006*, 86-92 (Sydney, Australia), 2006